Digital Delegate Microphone Unit with Loudspeaker Order # 725.706









Supplied without gooseneck microphone

#### **F**EATURES

- Coated plastic housing with metal bottom plate
- Inserts made of optically hardened acrylic glass
- 5-pin XLR connection with hidden lock for removable Classis gooseneck microphone in different lengths

Green = microphone on

- Red LED on the gooseneck microphone displays ready-to-speak status
- Microphone button to turn the microphone on or off
- Three-coloured backlit silicone microphone button: White = microphone unit on

Red = request-to-speak entered, microphone still off

• Voice-controlled activation of the microphone possible

- Integrated loudspeaker with voice equalisation
- Loudspeaker is automatically turned off when microphone is turned on
- Headphone output (3.5 mm stereo jack) with control to select volume and channel (original and 1 AUX-IN e.g. foreign language channel)
- Two RJ45 sockets to connect to the control unit or to another microphone unit/system unit
- Automatic power off when the control unit is turned off
- Two holes on the bottom plate for permanent attachment to a table (theft protection)
- Configuration as semi chairman microphone unit or press unit via Orbis CU control unit





#### **DESCRIPTION**

The Orbis MU 21 delegate microphone unit is equipped with one microphone button in the housing, with which the participant can turn the microphone on or off. The ready-to-speak status of the microphone is displayed by the red LED on the gooseneck microphone and the green backlit microphone button.

Depending on the configuration of the Orbis CU control unit one of the following operating modes is possible:

Each participant can turn on his/her microphone until the maximum number of open microphones is achieved.

#### FiFo

Each participant can turn on his/her microphone. If the selected number of open microphones (NOM) is exceeded, the microphone of the participant who turned on his/her microphone first is turned off when another participant turns on his/her microphone.

#### Voice-controlled Activation

The microphone is automatically turned on when the participant speaks into it, until the number of open microphones is achieved.

The microphone unit's design follows the UN convention on the rights of persons with disabilities. It includes silicone buttons with tactile feedback and Braille marking. A headphone or induction loop for people with a hearing aid can be connected to the mini jack output. The volume of the headphone is adjusted with a separate control. Furthermore, by pressing the volume control the participant can toggle between two channels (e.g. original and 1 AUX-IN e.g. foreign language channel).

The integrated loudspeaker reproduces the audio signal of the

whole conference system. When the participant turns on the microphone, the loudspeaker is automatically turned off to avoid feedback

The microphone units are connected in a daisy chain to the Orbis CU control unit, i.e. the first microphone unit is connected to the control unit, the second microphone unit is connected to the first, the third microphone unit to the second and so on. For connection standard Cat5e cables (S/UTP, AWG 26 or better) are used. Thus, one cable ensures the audio transmission, power supply and control. The microphone units are very economical and use 1 watt at maximum in operation at maximum volume.

#### Connection to a control unit without redundancy

A maximum of 50 microphones can be connected to one of the two lines of the Orbis CU control unit, i.e. a total of 100 microphone units can be operated with one Orbis CU control unit.

#### Connection to a control unit with redundancy

A maximum of 50 microphone units is connected in a ring to the Orbis CU control unit, i.e. the last microphone unit is connected to the previous microphone unit and the control unit. The redundancy provides maximum reliablility. Should a defect in a cable occur at one side of the microphone unit, the microphone unit will not fail to operate, because it will still be supplied via the cable from the other side. The cable in question or a defect microphone unit as well can be replaced during operation without causing any problems with the other microphone units.

The threads at the bottom of the microphone unit allow the unit to be attached to a tabletop by using screws. In this way the microphone unit is protected against theft.

#### **OPTIONAL ACCESSORIES**

Gooseneck microphones		Cables	
Classis GM 115 Q	Condenser gooseneck microphone	CA OC 1	System cable, CAT5 with
	(electret), cardioid, matt black,		RJ45 connector, 1 m [3.28 ft]. Order # 725.811
	500 mm [19.69"] Order # 726.095	CA OC 2	same as above,
Classis GM 313 Q	Condenser gooseneck microphone		but 2.5 m [8.20 ft] Order # 725.838
	(electret), with Scudio® technology,	CA OC 5	same as above,
	cardioid, matt black,		but 5 m [16.4 ft]Order # 725.846
	300 mm [11.81"] Order # 724.203	CA OC 10	same as above,
Classis GM 314 Q	same as above,		but 10 m [32.81 ft] Order # 725.854
	but 400 mm [15.75"] Order # 724.211	CA OC 20	same as above,
Classis GM 315 Q	same as above,		but 20 m [65.62 ft] Order # 725.862
	but 500 mm [19.69"] Order # 724.238	CA OC 50	same as above,
Classis GM 316 Q	same as above,		but 50 m [164.04 ft] Order # 725.889
	but 600 mm [23.62"] Order # 724.351		
		IL 200	Induction loop,
			cable length 20 cm [7.87"],
			extension cable 77 cm [30.31"],
			mini stereo jack plug
			(3.5 mm) Order # 725.161



2 of 9

info@beyerdynamic.de | www.beyerdynamic.com

beyerdynamic)))

### **TECHNICAL SPECIFICATIONS**

#### General

Voltage supply

via control unit. . . . . . . . . . . . . Bus voltage (48 V DC)

Power consumption . . . . . . . max. 1 W

Max. number of audio channels . . 2 useable channels per system Signal-to-noise ratio . . . . . . . . . 80 dB(V) typ., unweighted

(external voltage)

Integrated loudspeaker . . . . . . equalised

Temperature range

(humidity < 90%) . . . . . . . . . +10 °C to +40 °C

[+50 °F to +104 °F]

Storage temperature

(humidity < 90%) . . . . . . . -20 °C to +55 °C

[-4 °F to +131 °F]

**Dimensions** 

(without microphone) . . . . . . . Length: 140 mm [5.51"]

Width: 135 mm [5.31"] Height: 42 mm [1.65"]

Weight . . . . . . . . . . . . . . . 670 g [1.47 lbs]

Connections

System connection. . . . . . . . 2x RJ45 socket

(not for Ethernet)

Max. cable length

Line CU - MU . . . . . . . . . . 80 m [87.49 yd] with AWG 24

Max. cable length

Line MU – MU . . . . . . . . . . 80 m [87.49 yd] with AWG 24

Specification line cable..... CAT5 S/UTP, cross-section min.

AWG 26

Specification line connector.... RJ45 acc. to EIA/TIA 568 B,

shielded

Headphone output ..... Mini jack socket (3.5 mm stereo)

Min. output impedance . . . . . . 16  $\Omega$ , short-circuit proof

Frequency response . . . . . . . . 20 - 15,000 Hz

THD......0.01% at 8 mW / 1 kHz / 16  $\Omega$ 

Microphone

Connector . . . . . . . . . . . 5-pin XLR male

Pin 1 = GND (ground)

Pin 2 = Audio + Pin 3 = Audio -

Pin 4 = LED -

Pin 5 = LED Power (+5 V)

AB powering . . . . . . . . . . 2.2 V (2.2 kΩ)

### **ARCHITECT'S SPECIFICATIONS**

The wired digital desktop microphone unit shall be used as a delegate version without microphone. The high-quality plastic housing with matt black Alexit paint shall feature inlays made of hardened acrylic glass and a metall bottom plate. The 5-pin XLR connector with hidden lock shall connect gooseneck microphones with integrated LED ring in different lengths.

The microphone unit shall be provided with a soft touch button with tactile feedback for turning the microphone on/off or entering a request-to-speak. The button shall be backlit in three colours and labelled with braille writing.

Depending on the configuration of the control unit the following operating modes shall be available: normal - each participant can turn the microphone unit on or off; FiFo - the first microphone is turned off, when the maximum number of open microphones is exceeded; voice activation: as soon as someone speaks into the microphone, it is automatically turned on.

Via the control unit the delegate microphone unit shall also be configured as a chairman microphone unit with a fixed audio channel (max. 8 chairman microphone units in a system) or as a press unit (microphone cannot be turned on).

The microphone unit shall have an integrated wideband loud-speaker with voice equalisation for decentral sound reinforcement; when the microphone is turned on, the loudspeaker is automatically turned off. Furthermore, there shall be a headphone output (3.5 mm stereo jack) with control for volume and channel selection (original and AUX-IN, e.g. a foreign language channel).

The microphone unit shall be connected via two RJ45 sockets to the control unit or another microphone/system unit. The microphone unit shall have a variable cable routing with integrated strain relief, which allows routing the cables discretely to the back or downwards.


For a permanent mounting to a table (theft protection) there shall be two drilled threads at the bottom of the microphone unit. Dimensions (LxWxH): 140 x 135 X 42 mm. Weight: 670 g.

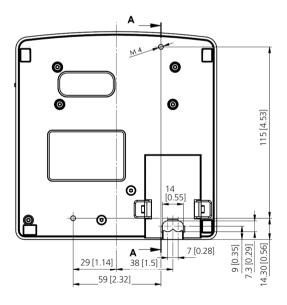
Manufacturer: beyerdynamic Type: Orbis MU21

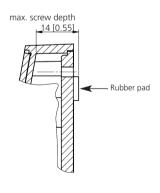


### **DIMENSIONS MICROPHONE UNIT**









All dimensions in mm [inch]

4 of 9

beyerdynamic GmbH & Co. KG
Theresienstr. 8 | 74072 Heilbronn – Germany
Tel. +49 (0) 71 31 / 617 - 300 | Fax +49 (0) 71 31 / 617 - 204 info@beyerdynamic.de | www.beyerdynamic.com



### GM 31x Q GOOSENECK MICROPHONE



#### **DESCRIPTION**

The GM 31x gooseneck microphone is available as optional accessory to connect to the microphone unit.

Due to the cardioid polar pattern this microphone has a high gain before feedback and provides highest intelligibility of speech. The LED ring displays the ready-to-talk status of the microphone. Inside the microphone there is a filter to eliminate wind and pop noise.

The microphone features the innovative Scudio™ technology, making the microphones absolutely insensitive to wireless communication devices such as mobile phones.

The microphone is mounted on a 6 mm thick gooseneck and due to its mat black, non-glare surface almost invisible.

The following lengths are available:

GM 313 Q = 300 mm [11.81"]

GM 314 Q = 400 mm [15.75"]

GM 315 Q = 500 mm [19.69"]

GM 316 Q = 600 mm [23.62"]

### **TECHNICAL SPECIFICATIONS**

Transducer type	. Condenser (electret)
Operating principle	. Pressure gradient
Frequency response	. 50 - 19,000 Hz
Polar pattern	. Cardioid
Open circuit voltage at 1 kHz	. 17 mV/Pa
Nominal impedance	. < 200 Om
Loead impedance	. ≥ 1 kOhm
Max. SPL	
Signal-to-noise ratio/Noise voltage .	. 69 dB [A] / 6.0 μV [A]
Equivalent SPL	. 25 dB[A]
Microphone connection	. 5-pin XLR (male)
Head diameter with pop shield	. approx. 26 mm [1.02"]
without pop shield	. approx. 13.6 mm [0.56"]
Gooseneck diameter	. 6 mm [0.24"]
Total length	
GM 313 Q	. 270 mm [16.63"]
GM 314 Q	. 370 mm [14.57"]
GM 315 Q	. 470 mm [18.5"]
GM 316 Q	. 570 mm [22.44"]

5 of 9



### **GM 31x Q MICROPHONE**

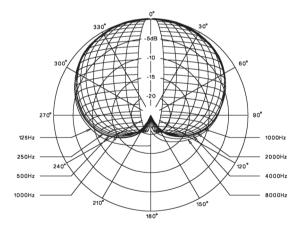








### **POLAR PATTERN**



#### **ARCHITECT'S SPECIFICATIONS**

The cardioid condenser gooseneck microphone (electret) shall be connected to the Quinta desktop microphone unit. The LED ring integrated in the microphone head shall indicate the ready-to-speak status. The filter in the microphone basket shall suppress wind and pop noise. The Scudio® technology shall eliminate interferences from other wireless communication devices. The housing shall be coated with a non-glare mat black paint. The gooseneck diameter shall be 6 mm [0.24"]. The total length shall be 300 mm [11.81"] when connected to the microphone unit (measured from the table's edge). The delivery shall include a wind shield.

Manufacturer: beyerdynamic
Type: Classis GM 313 Q

The cardioid condenser gooseneck microphone (electret) shall be connected to the Quinta desktop microphone unit. The LED ring integrated in the microphone head shall indicate the ready-to-speak status. The filter in the microphone basket shall suppress wind and pop noise. The Scudio® technology shall eliminate interferences from other wireless communication devices. The housing shall be coated with a non-glare mat black paint. The microphone shall be provided of two goosenecks with a diameter of 6 mm [0.24"] and a rigid tube in between. The total length shall be 400 mm [15.75"] when connected to the microphone unit (measured from the table's edge). The delivery shall include a wind shield.

Manufacturer: beyerdynamic
Type: Classis GM 314 Q


The cardioid condenser gooseneck microphone (electret) shall be connected to the Quinta desktop microphone unit. The LED ring integrated in the microphone head shall indicate the ready-to-speak status. The filter in the microphone basket shall suppress wind and pop noise. The Scudio® technology shall eliminate interferences from other wireless communication devices. The housing shall be coated with a non-glare mat black paint. The microphone shall be provided of two goosenecks with a diameter of 6 mm [0.24"] and a rigid tube in between. The total length shall be 500 mm [19.69"] when connected to the microphone unit (measured from the table's edge). The delivery shall include a wind shield.

Manufacturer: beyerdynamic
Type: Classis GM 315 Q

The cardioid condenser gooseneck microphone (electret) shall be connected to the Quinta desktop microphone unit. The LED ring integrated in the microphone head shall indicate the ready-to-speak status. The filter in the microphone basket shall suppress wind and pop noise. The Scudio® technology shall eliminate interferences from other wireless communication devices. The housing shall be coated with a non-glare mat black paint. The microphone shall be provided of two goosenecks with a diameter of 6 mm [0.24"] and a rigid tube in between. The total length shall be 600 mm [23.62"] when connected to the microphone unit (measured from the table's edge). The delivery shall include a wind shield.

Manufacturer: beyerdynamic Type: Classis GM 316 Q

## **GM 115 Q GOOSENECK MICROPHONE**



#### **DESCRIPTION**

The Classis GM 115 Q gooseneck microphone is used for direct connection to the Quinta or Orbis microphone units.

The microphone features a cardioid polar pattern with a high gain before feedback. The ready-to-speak status of the microphone is displayed by an LED ring. Inside the microphone grille there is a filter to eliminate wind or pop noise.

The microphone is mounted on a 6 mm thick gooseneck and due to its mat black, non-glare surface it discretely blends into the environment.

### ARCHITECT'S SPECIFICATIONS

The condenser gooseneck microphone (electret) with cardioid polar pattern shall be used for direct connection to Quinta and Orbis microphone units. A filter inside the microphone grille shall eliminate wind or pop noise. It shall be protected against interference from wireless communication devices. The fully metal housing shall be matt black. The two flexible goosenecks (8 mm bottom, 6 mm top) shall have a rigid tube in between. The total length when mounted to a microphone unit shall be 500 mm (measured from the edge of the table). It shall be supplied with a wind shield.

Manufacturer: beyerdynamic Type: Classis GM 115 Q

#### **TECHNICAL SPECIFICATIONS**

Transducer type Condenser (electret)
Operating principle Pressure gradient
Frequency response
Close miking 40 - 13,000 Hz
Distant miking (distance 1 m)200 - 13,000 Hz
Polar pattern Cardioid
Open circuit voltage at 1 kHz $-17.8 \text{ mV/Pa} = -35 \text{ dBV} \pm 3 \text{ dB}^3$
Nominal impedance 2.2 k $\Omega$
Max. SPL
Signal-to-noise ratio 62 dB [A, rms]*
Equivalent SPL
Power supply 1.5 - 9 V DC
Microphone connection 5-pin XLR (male)
Head diameter with pop shield approx. 25 mm [0.98"]
without pop shield approx. 14 mm [0.55"]
Gooseneck diameter approx. 7 mm [0.28"]
Total length approx. 470 mm [18.5"]
Weightapprox. 110 g [3.8 oz]

<sup>\*</sup>depending on the connected electronics



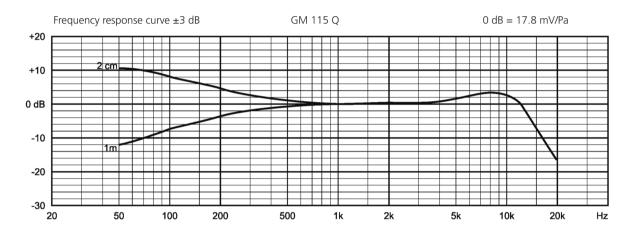


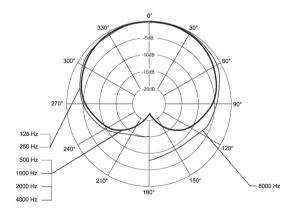
### **DIMENSIONS**



### FREQUENCY RESPONSE & POLAR PATTERN

This polar pattern and frequency response curve (measuring tolerance ±3 dB) correspond to a typical production sample for this microphone.





### WIRING DIAGRAM

